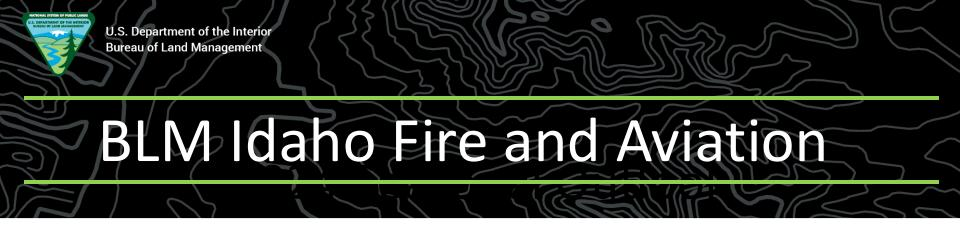




Dennis Strange BLM Idaho State Fire Management Officer





Prepared by Great Basin Coordination Center Predictive Services



- Updated by the first day of every month
- Covers the next four months



Great Basin Seasonal Outlook September – December 2024

3

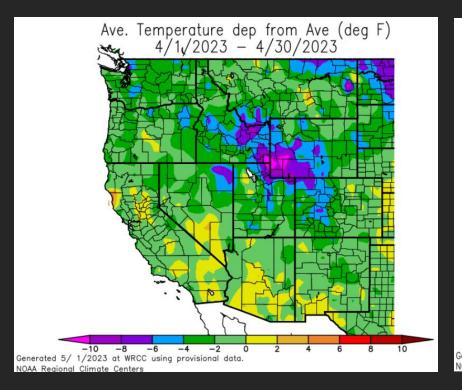


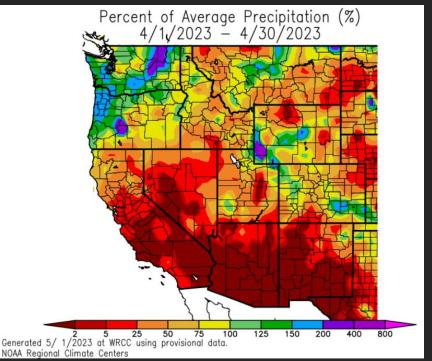


Basil Newmerzhycky Shelby Law Gina Palma



Temperature & Precipitation Last 30 Days Temperature Precipitation



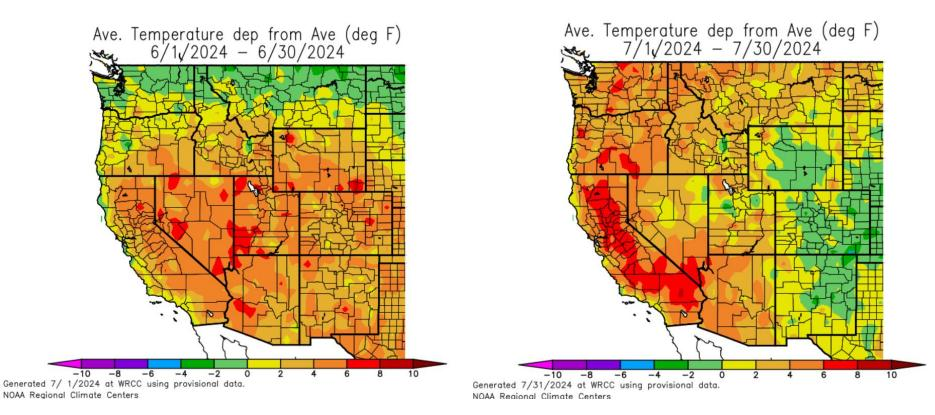




Early-Mid Summer Heat

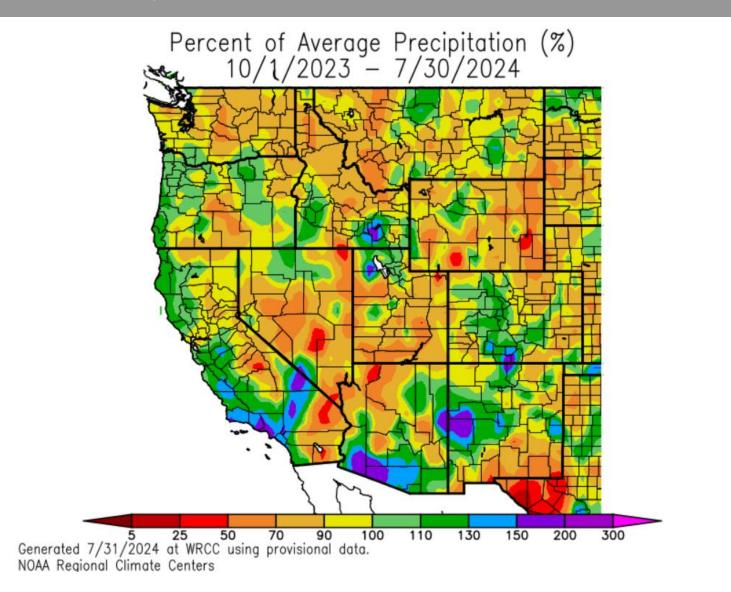
June Temperature

July Temperature



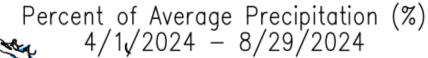


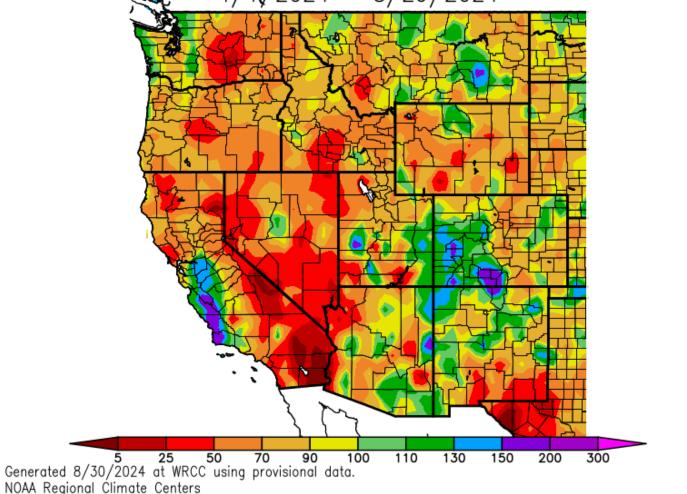
Precipitation: Since Oct 1, 2023

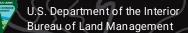




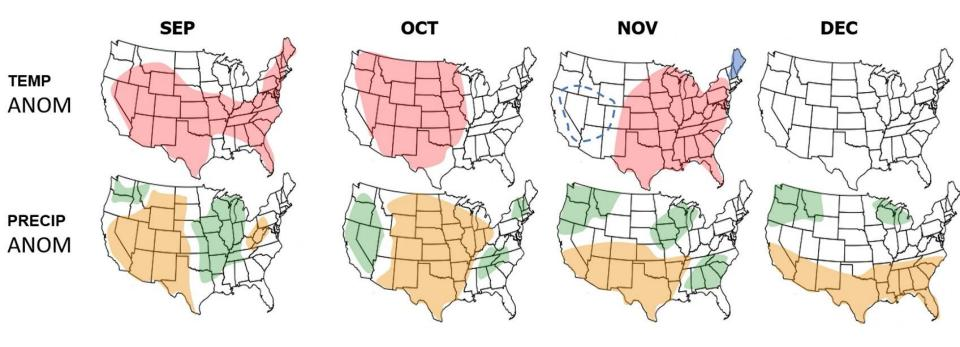
Precipitation: Since April 1st, 2024





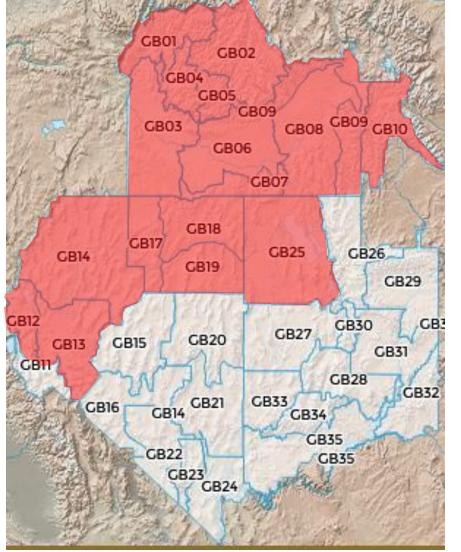


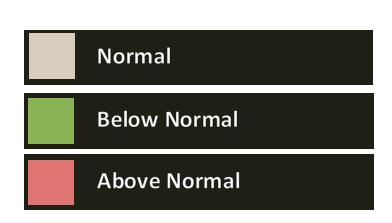
Predictive Services Outlook: September – December 2024



U.S. Department of the Interior Bureau of Land Management

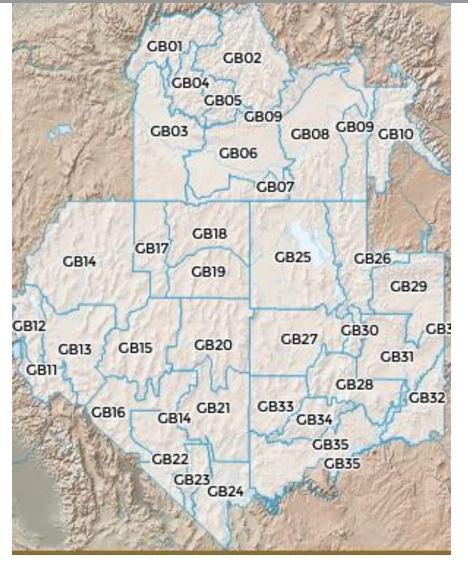
September 2024





U.S. Department of the Interior Bureau of Land Management

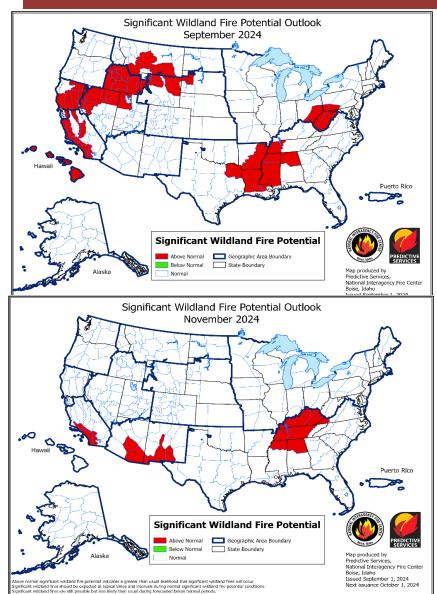
October-December 2024

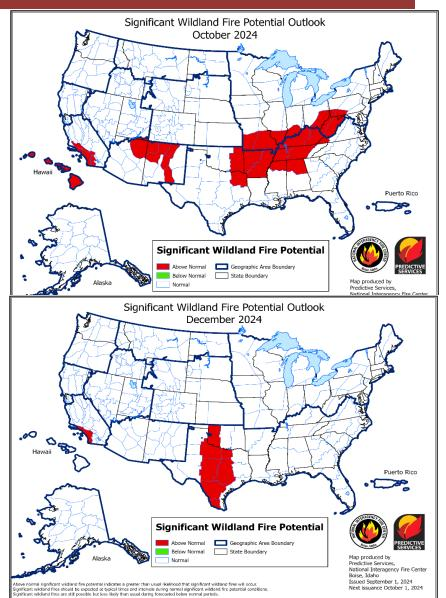




U.S. Department of the Interior Bureau of Land Management

GBCC Fire Potential Outlook: September – December 2024





BLM Idaho Fire and Aviation

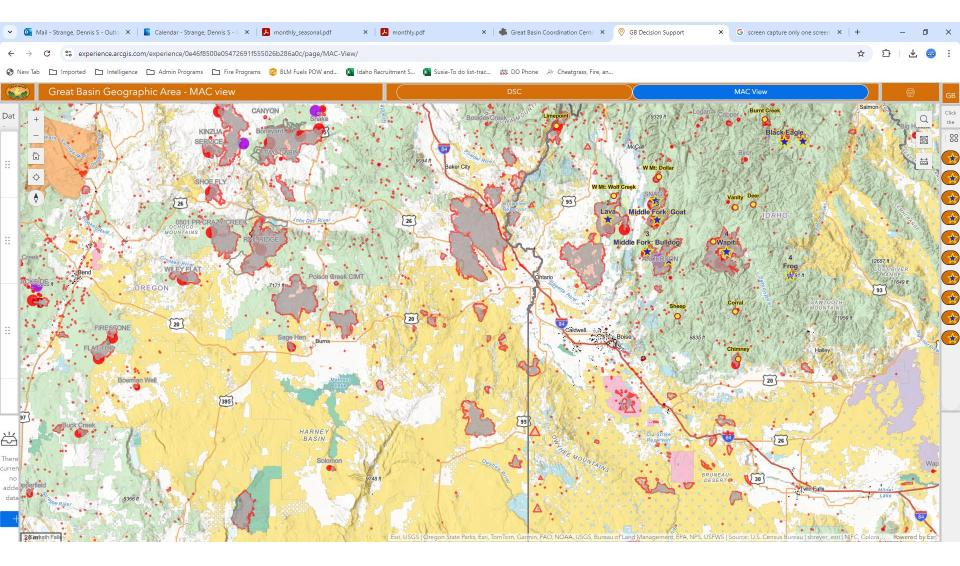
Fires and Acres through September 20

Idaho - 2024		Human Caused		Lightning Caused		Wildifire Totals	
		Fires	Acres	Fires	Acres	Fires	Acres
Bureau of Indian Affairs	BIA	35	1,032	6	31,007	41	32,039
Bureau of Land Management	BLM	105	19,144	91	280,184	196	299,328
Bureau of Reclamation	BOR	2	1	0	0	2	1
ID Counties	C&L	31	733	2	60	33	793
Department of Defense	DOD	0	0	2	142	2	142
U.S. Forest Service	FS	58	3,089	378	436,351	436	439,440
U.S. Fish & Wildlife Service	FWS	1	0	1	35	2	35
National Park Service	NPS	0	0	0	0	0	0
Idaho Department of Lands	ST	329	21,494	119	36,540	448	58,034
		561	45,493	599	784,319	1,160	829,812

BLM Idaho Fire and Aviation

Fires and Acres through September 20

BLM Averages (v 2024)											
Human	Caused	Lightning	Caused	Wildifire Totals							
Fires	Acres	Fires	Acres	Fires	Acres						
42	15,277	21	37,402	63	52,679						
214	52,266	54	127,960	268	180,226						
252	84,341	89	206,849	341	290,830						
105	19,144	92	280,184	197	299,328						
	Fires 42 214 252	Human Caused Fires Acres 42 15,277 214 52,266 252 84,341	Human Caused Lightning Fires Acres Fires 42 15,277 21 214 52,266 54 252 84,341 89	Human Caused Lightning Caused Fires Acres Fires Acres 42 15,277 21 37,402 214 52,266 54 127,960 252 84,341 89 206,849	Human Caused Lightning Caused Wildifire Fires Acres Fires Acres Fires 42 15,277 21 37,402 63 214 52,266 54 127,960 268 252 84,341 89 206,849 341						





BLM Idaho Fire and Aviation

Keeping your Situational Awareness (SA) www.idahofireinfo.com

